# Managerial Accounting

Fourteenth Edition

Ray H. Garrison, D.B.A., CPA

Professor Emeritus Brigham Young University

Eric W. Noreen, Ph.D., CMA

Professor Emeritus University of Washington

Peter C. Brewer, Ph.D., CPA

Miami University—Oxford, Ohio



# **CONTENTS**





# Managerial Accounting: An Overview 1

### What Is Managerial Accounting? 2

Planning 3

Controlling 3

Decision Making 4

# Why Does Managerial Accounting Matter to Your Career? 5

Business Majors 5

Accounting Majors 7

Professional Certification—A Smart Investment 7

### What Skills Do Managers Need to Succeed? 8

Strategic Management Skills 8

Enterprise Risk Management Skills 9

Process Management Skills 11

Lean Production 11

The Theory of Constraints (TOC) 12

Measurement Skills 13

Leadership Skills 14

### The Importance of Ethics in Business 14

Code of Conduct for Management Accountants 15

### Corporate Social Responsibility 17

Summary 19

Glossary 19

Ouestions 19

### Appendix 1A: Corporate Governance 20





### Managerial Accounting and Cost Concepts 24

### **General Cost Classifications** 25

Manufacturing Costs 25

Direct Materials 25

Direct Labor 25

Manufacturing Overhead 26

Nonmanufacturing Costs 26

### **Product Costs versus Period Costs** 27

Product Costs 27

Period Costs 27

Prime Cost and Conversion Cost 27

### Cost Classifications for Predicting Cost Behavior 29

Variable Cost 29

Fixed Cost 30

The Linearity Assumption and the Relevant Range 31

Mixed Costs 33

### The Analysis of Mixed Costs 35

Diagnosing Cost Behavior with a Scattergraph Plot 35

The High-Low Method 38

The Least-Squares Regression Method 40

# Traditional and Contribution Format Income Statements 42

The Traditional Format Income Statement 42

The Contribution Format Income Statement 43

# Cost Classifications for Assigning Costs to Cost Objects 43

Direct Cost 44

Indirect Cost 44

### Cost Classifications for Decision Making 44

Differential Cost and Revenue 44

Opportunity Cost 45

Sunk Cost 46

Summary 47

Review Problem 1: Cost Terms 47

Review Problem 2: High-Low Method 48

Glossary 49

Ouestions 51

Applying Excel 51

Exercises 53

Problems 58

Cases 65

**Appendix 2A: Least-Squares Regression** 

Computations 67

**Appendix 2B: Cost of Quality** 72

Contents XXIX





### Job-Order Costing 83

Job-Order Costing—An Overview Job-Order Costing—An Example

Measuring Direct Materials Cost 86 Job Cost Sheet 86 Measuring Direct Labor Cost 87 Computing Predetermined Overhead Rates 88 Applying Manufacturing Overhead 89 Manufacturing Overhead—A Closer Look 90 The Need for a Predetermined Rate Choice of an Allocation Base for Overhead Cost 91

### Job-Order Costing—The Flow of Costs 93

Computation of Unit Costs 92

The Purchase and Issue of Materials 94 Issue of Direct and Indirect Materials 94 Labor Cost 95 Manufacturing Overhead Costs 96 Applying Manufacturing Overhead 97 The Concept of a Clearing Account 97 Nonmanufacturing Costs 98 Cost of Goods Manufactured Cost of Goods Sold 99

### Schedules of Cost of Goods Manufactured and Cost of Goods Sold 102

### Underapplied and Overapplied Overhead—A Closer Look 103

Computing Underapplied and Overapplied Overhead 103 Disposition of Underapplied or Overapplied Overhead Balances 105 Closed Out to Cost of Goods Sold 105 Allocated between Accounts 106 Which Method Should Be Used for Disposing of Underapplied or Overapplied Overhead? A General Model of Product Cost Flows 107 107 Multiple Predetermined Overhead Rates

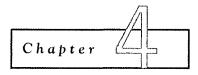
### **Job-Order Costing in Service Companies**

Summary 108 Review Problem: Job-Order Costing Glossary 111 Questions 112

Applying Excel 113 Exercises 114 Problems 122 Cases 129

Appendix 3A: The Predetermined Overhead Rate and Capacity 131

Appendix 3B: Further Classification of Labor Costs 137





### **Process Costing 141**

### Comparison of Job-Order and Process Costing 142

Similarities between Job-Order and Process Costing 142 Differences between Job-Order and Process Costing 142

### Cost Flows in Process Costing 143

Processing Departments 143 The Flow of Materials, Labor, and Overhead Costs 144 Materials, Labor, and Overhead Cost Entries 145 Materials Costs 145 Labor Costs 145 Overhead Costs 145 Completing the Cost Flows 146

### **Equivalent Units of Production 146**

Weighted-Average Method 148

### Compute and Apply Costs 150

Cost per Equivalent Unit—Weighted-Average Method 150 Applying Costs—Weighted-Average Method 151 Cost Reconciliation Report 152

### Operation Costing 152


Summary 153 Review Problem: Process Cost Flows and Costing Units 153 Glossary 156 Questions 156 Applying Excel 157 Exercises 158 Problems 162 Cases 166

Appendix 4A: FIFO Method 167

Appendix 4B: Service Department Allocations 176

**XXX** Contents





### Cost-Volume-Profit Relationships 183

### The Basics of Cost-Volume-Profit (CVP) Analysis 184

Contribution Margin 185

CVP Relationships in Equation Form 187

CVP Relationships in Graphic Form 188

Preparing the CVP Graph 188

Contribution Margin Ratio (CM Ratio) 190

Some Applications of CVP Concepts 192

Change in Fixed Cost and Sales Volume 192

Change in Variable Costs and Sales Volume 193

Change in Fixed Cost, Sales Price, and Sales

Volume 194

Change in Variable Cost, Fixed Cost, and Sales

Volume 195

Change in Selling Price 196

### Target Profit and Break-Even Analysis 196

Target Profit Analysis 196

The Equation Method 197

The Formula Method 197

Target Profit Analysis in Terms of Sales Dollars 197

Break-Even Analysis 198

Break-Even in Unit Sales 198

Break-Even in Sales Dollars 199

The Margin of Safety 199

### CVP Considerations in Choosing a Cost Structure 200

Cost Structure and Profit Stability 201

Operating Leverage 202

### Structuring Sales Commissions 204 Sales Mix 204

The Definition of Sales Mix 205

Sales Mix and Break-Even Analysis 205

### Assumptions of CVP Analysis 207

Summary 207

Review Problem: CVP Relationships 208

Glossary 210

Questions 211

Applying Excel 211

Exercises 213

Problems 219

Cases 227





# Variable Costing and Segment Reporting: Tools for Management

229

### Overview of Variable and Absorption Costing 230

Variable Costing 230

Absorption Costing 230

Selling and Administrative Expense 231

Summary of Differences 231

### Variable and Absorption Costing—An Example 232

Variable Costing Contribution Format Income Statement 232

Absorption Costing Income Statement 234

# Reconciliation of Variable Costing with Absorption Costing Income 235

# Advantages of Variable Costing and the Contribution Approach 238

Enabling CVP Analysis 238

Explaining Changes in Net Operating Income 239

Supporting Decision Making 239

Adapting to the Theory of Constraints 240

# Segmented Income Statements and the Contribution Approach 240

Traceable and Common Fixed Costs and the Segment Margin 240

Identifying Traceable Fixed Costs 241

Traceable Costs Can Become Common Costs 242

### Segmented Income Statements—An Example 242

Levels of Segmented Income Statements 243

Segmented Income Statements and Decision Making 2

# Segmented Income Statements—Common Mistakes 245

Omission of Costs 246

Inappropriate Methods for Assigning Traceable Costs among Segments 246

Failure to Trace Costs Directly 246

Inappropriate Allocation Base 246

Arbitrarily Dividing Common Costs among Segments 246

# Income Statements—An External Reporting Perspective 247

Companywide Income Statements 247

Segmented Financial Information 248

Contents xxxi

Summary 249
Review Problem 1: Contrasting Variable and Absorption
Costing 249
Review Problem 2: Segmented Income Statements 251
Glossary 252
Questions 252
Applying Excel 253
Exercises 255
Problems 261
Cases 269





# Activity-Based Costing: A Tool to Aid Decision Making 272

### **Activity-Based Costing: An Overview 273**

Nonmanufacturing Costs and Activity-Based Costing 273

Manufacturing Costs and Activity-Based Costing 274

Cost Pools, Allocation Bases, and Activity-Based Costing 274

### Designing an Activity-Based Costing (ABC) System 277

Steps for Implementing Activity-Based Costing 27
Step 1: Define Activities, Activity Cost Pools, and
Activity Measures 279

### The Mechanics of Activity-Based Costing 280

Step 2: Assign Overhead Costs to Activity Cost Pools 280

Step 3: Calculate Activity Rates 284

Step 4: Assign Overhead Costs to Cost Objects 285

Step 5: Prepare Management Reports 288

# Comparison of Traditional and ABC Product Costs 291

Product Margins Computed Using the Traditional Cost System 291

The Differences between ABC and Traditional Product Costs 292

# Targeting Process Improvements 296 Activity-Based Costing and External Reports 296 The Limitations of Activity-Based Costing 297

Summary 298

Review Problem: Activity-Based Costing 298

Glossary 300

Questions 301

Applying Excel 301

Exercises 304


Problems 312


Appendix 7A: ABC Action Analysis 317

Appendix 7B: Using a Modified Form of Activity-

Based Costing to Determine Product Costs for External

Reports 328





### **Profit Planning 335**

### The Basic Framework of Budgeting 336

Advantages of Budgeting 336

Responsibility Accounting 337

Choosing a Budget Period 337

The Self-Imposed Budget 338

Human Factors in Budgeting 339

The Budget Committee 340

The Master Budget: An Overview 341

### Preparing the Master Budget 342

The Sales Budget 343

The Production Budget 344

Inventory Purchases—Merchandising Company 346

The Direct Materials Budget 346

The Direct Labor Budget 348

The Manufacturing Overhead Budget 349

The Ending Finished Goods Inventory Budget 350

The Selling and Administrative Expense Budget 351

The Cash Budget 352

The Budgeted Income Statement 356

The Budgeted Balance Sheet 357

Summary 359

Review Problem: Budget Schedules 359

Glossary 361

Questions 362

Applying Excel 362

Exercises 364

Problems 370

Cases 380





# Flexible Budgets and Performance Analysis 383

### Flexible Budgets 384

Characteristics of a Flexible Budget 384

Deficiencies of the Static Planning Budget 385

How a Flexible Budget Works 387

### Flexible Budget Variances 388

Activity Variances 388

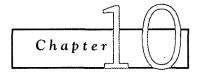
Revenue and Spending Variances 389

A Performance Report Combining Activity and Revenue and Spending Variances 391

Performance Reports in Nonprofit Organizations 394 Performance Reports in Cost Centers 394

### Flexible Budgets with Multiple Cost Drivers 394 Some Common Errors 396

Summary 397
Review Problem: Variance Analysis Using a Flexible Budget 398
Glossary 399
Questions 400
Applying Excel 400
Exercises 402
Problems 410



Cases 414



### **Standard Costs and Variances**

418

### Standard Costs—Setting the Stage 419

Who Uses Standard Costs? 420
Setting Standard Costs 420
Setting Direct Materials Standards 421
Setting Direct Labor Standards 422
Setting Variable Manufacturing Overhead
Standards 422
Using Standards in Flexible Budgets 423

### A General Model for Standard Cost Variance Analysis 424

### Using Standard Costs—Direct Materials Variances 425

The Materials Quantity Variance 426
The Materials Price Variance 427
Materials Quantity Variance—A Closer Look 427
Materials Price Variance—A Closer Look 429
Isolation of Variances 429
Responsibility for the Variance 429

### Using Standard Costs—Direct Labor Variances 430

Labor Efficiency Variance—A Closer Look 430 Labor Rate Variance—A Closer Look 432

# Using Standard Costs—Variable Manufacturing Overhead Variances 433

Manufacturing Overhead Variances—A Closer Look 433

An Important Subtlety in the Materials Variances 435
Variance Analysis and Management by Exception 437
International Uses of Standard Costs 439
Evaluation of Controls Based on Standard Costs 439

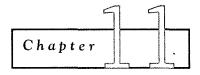
Advantages of Standard Costs 439

Potential Problems with the Use of Standard Costs 440

Summary 440
Review Problem: Standard Costs 441
Glossary 443
Questions 444
Applying Excel 444
Exercises 446
Problems 448

Cases 454

Appendix 10A: Predetermined Overhead Rates and Overhead Analysis in a Standard Costing System 454 Appendix 10B: Journal Entries to Record Variances 467





# Performance Measurement in Decentralized Organizations 472

### **Decentralization in Organizations** 473

Advantages and Disadvantages of Decentralization 473

### Responsibility Accounting 474

Cost, Profit, and Investment Centers 474

Cost Center 474

Profit Center 474

Investment Center 475

Contents xxxiii

### **Evaluating Investment Center Performance—Return** on Investment 475

The Return on Investment (ROI) Formula 475 Net Operating Income and Operating Assets Defined 475 Understanding ROI 476 Criticisms of ROI 479

### Residual Income 479

Motivation and Residual Income Divisional Comparison and Residual Income 481

### **Operating Performance Measures** 482

Delivery Cycle Time 482 Throughput (Manufacturing Cycle) Time 482 Manufacturing Cycle Efficiency (MCE) 483

### Balanced Scorecard 485

Common Characteristics of Balanced Scorecards 485 A Company's Strategy and the Balanced Scorecard 487 Tying Compensation to the Balanced Scorecard 490 Advantages of Timely and Graphic Feedback 491

Summary 492

Review Problem: Return on Investment (ROI)

and Residual Income 492

Glossary 493 Questions 493 Applying Excel 494 Exercises 495 Problems 500 Cases 506

Appendix 11A: Transfer Pricing 507

**Appendix 11B: Service Department Charges** 519





### **Differential Analysis: The Key** to Decision Making 527

### Cost Concepts for Decision Making 528

Identifying Relevant Costs and Benefits 528 Different Costs for Different Purposes 529 An Example of Identifying Relevant Costs and Benefits 529 Reconciling the Total and Differential Approaches 532 Why Isolate Relevant Costs?

### Adding and Dropping Product Lines and Other Segments 535

An Illustration of Cost Analysis 535 A Comparative Format 537 Beware of Allocated Fixed Costs 537

### The Make or Buy Decision 539

Strategic Aspects of the Make or Buy Decision 539 An Example of Make or Buy 540

### **Opportunity Cost** 541

### Special Orders 542

### **Utilization of a Constrained Resource** 543

Contribution Margin per Unit of the Constrained Resource 544 Managing Restraints 546 The Problem of Multiple Constraints 548

### Joint Product Costs and the Contribution Approach 548

The Pitfalls of Allocation 550 Sell or Process Further Decisions 550

### Activity-Based Costing and Relevant Costs 552

Summary 552 Review Problem: Relevant Costs 553 Glossarv 554 Questions 554 Applying Excel 555 Exercises 556 Problems 564 Cases 572





### Capital Budgeting Decisions 579

### **Capital Budgeting—Planning Investments**

Typical Capital Budgeting Decisions 580 The Time Value of Money 580

### Discounted Cash Flows—The Net Present Value Method 581

The Net Present Value Method Illustrated 581 Emphasis on Cash Flows Typical Cash Outflows 583 Typical Cash Inflows 583

**xxxiv** Contents

Recovery of the Original Investment 584
Simplifying Assumptions 585
Choosing a Discount Rate 585
An Extended Example of the Net Present Value Method 586

# Discounted Cash Flows—The Internal Rate of Return Method 587

The Internal Rate of Return Method Illustrated 587
Salvage Value and Other Cash Flows 588
Using the Internal Rate of Return 589
The Cost of Capital as a Screening Tool 589
Comparison of the Net Present Value and Internal Rate of Return Methods 589

### Expanding the Net Present Value Method 590

The Total-Cost Approach 590
The Incremental-Cost Approach 591
Least-Cost Decisions 592

### **Uncertain Cash Flows** 594

An Example 594 Real Options 595

# Preference Decisions—The Ranking of Investment Projects 595

Internal Rate of Return Method 595 Net Present Value Method 596

# Other Approaches to Capital Budgeting Decisions 597

The Payback Method 597

Evaluation of the Payback Method 598

An Extended Example of Payback 599

Payback and Uneven Cash Flows 600

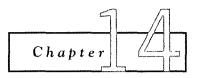
The Simple Rate of Return Method 601

Criticisms of the Simple Rate of Return 602

### Postaudit of Investment Projects 602

Summary 603
Review Problem: Comparison of Capital Budgeting
Methods 603
Glossary 605
Questions 605
Applying Excel 606
Exercises 607
Problems 611
Cases 620

Appendix 13A: The Concept of Present Value 622 Appendix 13B: Present Value Tables 629 Appendix 13C: Income Taxes in Capital Budgeting Decisions 631





### Statement of Cash Flows 639

The Statement of Cash Flows: Key Concepts 641

Organizing the Statement of Cash Flows 641

Operating Activities: Direct or Indirect Method? 642

The Indirect Method: A Three-Step Process 643

Investing and Financing Activities: Gross Cash Flows 645

Property, Plant, and Equipment 646

Retained Earnings 647

Summary of Key Concepts 648

### An Example of a Statement of Cash Flows 650

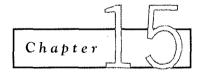
Operating Activities 651
Investing Activities 652
Financing Activities 653
Seeing the Big Picture 654

### **Interpreting the Statement of Cash Flows** 656

Consider a Company's Specific Circumstances 656 Consider the Relationships among Numbers 657 Free Cash Flow 657 Earnings Quality 658

Summary 658
Review Problem 659
Glossary 663
Questions 663
Exercises 664
Problems 667

# Appendix 14A: The Direct Method of Determining the Net Cash Provided by Operating Activities 675





### Financial Statement Analysis 679

Comparing Financial Data across Companies

Looking beyond Ratios 680

680

Statements in Comparative and Common-Size Form

Dollar and Percentage Changes on Statements 681

Common-Size Statements 683

### Ratio Analysis—The Common Stockholder 685

Earnings per Share 685

Contents

XXXV

Price-Earnings Ratio 687

Dividend Payout and Yield Ratios 687

The Dividend Payout Ratio 687

The Dividend Yield Ratio 687

Return on Total Assets 688

Return on Common Stockholders' Equity 688

Financial Leverage 689

Book Value per Share 689

### Ratio Analysis—The Short-Term Creditor 690

Working Capital 690
Current Ratio 690
Acid-Test (Quick) Ratio 691
Accounts Receivable Turnover 691
Inventory Turnover 692

### Ratio Analysis—The Long-Term Creditor 693

Times Interest Earned Ratio 693 Debt-to-Equity Ratio 694

# **Summary of Ratios and Sources of Comparative Ratio Data** 694

Summary 697
Review Problem: Selected Ratios and Financial
Leverage 697
Glossary 699
Questions 699
Exercises 700
Problems 705



### Pricing Products and Services 715

Introduction 716
The Economists' Approach to Pricing 717
Elasticity of Demand 717
The Profit-Maximizing Price 718

# The Absorption Costing Approach to Cost-Plus Pricing 720


Setting a Target Selling Price Using the Absorption Costing Approach 720 Determining the Markup Percentage 721 Problems with the Absorption Costing Approach 722

### Target Costing 723

Reasons for Using Target Costing 724

An Example of Target Costing 724

Summary 725
Glossary 725
Questions 725
Exercises 726
Problems 727



### Profitability Analysis 731

Introduction 732
Absolute Profitability 732
Relative Profitability 733
Volume Trade-Off Decisions 736
Managerial Implications 738

Summary 739
Glossary 740
Questions 740
Exercises 740
Problems 741
Cases 744

Photo Credits 745 Index 747